

Capital Projects Report

to the

Board of Trustees

October 20, 2023





Table of Contents

| OVERVIEW OF PROJECTS | 3 |
|--|------------------------------|
| Aerial View | 3 |
| PROJECT STATUS REPORTS – PROJECTS IN INITIAL START-UP, PLANNING & DESIGN | I 4 |
| Athletics Stadium and Fields (Design) | 4 |
| Palm Springs Development Project (Design) | 5 |
| RoadRunner Motors - Auto Tech Training Center Project (Design) | 6 |
| Science Building Renovation Project (Design) | 7 |
| PROJECT STATUS REPORTS – CURRENT CONSTRUCTION PROJECTS | 8 |
| Indio Campus Expansion – New Building & Site Development (Construction) | 8 |
| Indio Campus Expansion - Renovation (Construction) | 9 |
| Indio Child Development Center Project (Construction) | 10 |
| FINANCIAL REVIEW: BUDGETS, EXPENDITURES & REMAINING BUDGET | 11 |
| Active Projects (as of 09.30.2023) | 11 |
| Completed Projects (as of 09.30.2023) | 12 |
| Future Projects (as of 09.30.2023) | Error! Bookmark not defined. |
| All Projects Summary (as of 09.30.2023) | 16 |







OVERVIEW OF PROJECTS

Aerial View

Projects in Programming & Design

- 1. Athletics Stadium and Fields Project
- 2. Science Building Renovation Project
- 3. Palm Springs Development Project
- 4. RoadRunner Motors (Auto Tech Training Center) Project



Palm Desert Campus



Palm Springs Development Project

Projects in Construction

- 5. Indio Campus Expansion/Renovation Project
- 6. Indio Child Development Center Project



Indio Campus



RoadRunner Motors (Auto Tech Training Center)





PROJECT STATUS REPORTS — PROJECTS IN INITIAL START-UP, PLANNING & DESIGN

Athletics Stadium and Fields (Design)

Project Description

The Athletics Facilities Feasibility study was completed in 2020, and identified a menu of options, which were prioritized and assembled into proposed phases. This phase will demolish the existing football stadium and construct a new 20,000 sf stadium building which will house team locker rooms and associated auxiliary spaces, a 3,000-sf weight room, sports official facilities, and support areas including equipment storage rooms, laundry, video, and IT rooms. In addition, the project will install new sports lighting at both the football and soccer fields and renovate an existing parking lot.

Project Data

Project Manager: Mark Avery
Design Professional: SGH Architects

Pre-Construction Manager: W.E. O'Neil Construction Company

Primary Funding Source: Measure CC Funds Project Size: 390,000 SF (Buildings & Land)

Project Address: 43500 Monterey Avenue, Palm Desert, CA 92260



Stadium Entrance



Football Stadium

Total Budget: \$36,475,740 Construction Budget: \$23,200,000

Project Update

Currently in review with Division of the State Architect (DSA).

Estimated Project Timeline

Actual Expenditures Q2 2021 -\$1,632,471 4% Q4 2022 Plan Checking/ Q1 2023 -**Bidding** Q1 2024 Q2 2024-Construction Q2 2025 Remaining Budget \$34,843,269 Q2 2025 96%





Palm Springs Development Project (Design)

Project Description

The planning and development of a new campus on approximately 27 acres of reclaimed land in Palm Springs. The campus will accommodate a combination of traditional instruction methodologies and hands-on technical education. Informed by industry partners and local stakeholders, the campus will establish and augment signature programs including Hospitality and Culinary Arts, Architecture, Digital Media and Media Production, Radio, and Healthcare. To accommodate these programs, Phase 1 of the project includes construction of an education Accelerator containing flexible classrooms, meeting spaces, student services, maker spaces, and high-tech learning laboratories, along with a Culinary Institute and Events Center. The project is targeting LEED Gold Certification and will be designed as an all-electric campus with integrated photovoltaic/solar energy generation systems.



Main Entry @ Farrell

Manager of the state of the sta

Accelerator Technology Lab

Targeted Total Budget \$405,700,000*

Project Data

Project Manager: Todd Campbell Design Professional: WRNS Studio Construction Manager: TBD

Primary Funding Source: Measure CC Funds Project Size: Approximately 175,000 GSF

Project Address: 2363 Tahquitz Canyon Way, Palm Springs, CA 92262

Purchase Cost of Site: \$22,810,300 Purchase Date of Site: 2018

Project Update - Phase 1

- Design Development (DD) continues. The design team has submitted the 50% DD milestone plans for review and cost analysis.
- Bond Office has released a Request For Proposals (RFP) to qualified Construction Management firms to begin pre-construction services this year.

Current Budget: \$350,000,000

Estimated Project Timeline - Phase 1

Actual Expenditures Present -\$42,512,222 Q2 2024 12% Plan Checking/ Q3 2024-**Bidding** Q1 2025 Q2 2025-Construction Q1 2027 Remaining Budget \$307,487,778 Q1 2027 88%

^{*}Allocations to the current budget will reflect a total project budget of \$405,700,000





RoadRunner Motors - Auto Tech Training Center Project (Design)

Project Description

The new Automotive Technology Training Center facility will be constructed on a 5.8-acre parcel in Cathedral City, and will provide specialized and generalized classrooms, teaching laboratories including service vehicle bays/lifts, offices, conference room, support space, and parking. The initial effort involved programming, site planning, and schematic design.

Project Data

Project Manager: Jon Hudson

Design Professional: Marlene Imirzian & Associates Architects

Preconstruction Services: Ledesma & Meyers Construction Company, Inc.

Primary Funding Source: Measure CC

Project Size: 25,983 GSF

Project Address: 67893 and 67905 East Palm Canyon Drive, Cathedral City, CA 92234

Purchase Cost of Site: \$3,049,219 Purchase Date of Site: September 2019

Project Update

- Construction Documents Phase 95% complete.
- Plans have been submitted to DSA for review.
- Construction Estimate and Reconciliation complete: September 28, 2023.
- Construction Manager selection in process.



Main Entrance



Interior Lift Gallery

Estimated Project Timeline

Q4 2022-Actual Expenditures \$4,318,704 Q4 2023 11% Plan Checking/ Q4 2023-**Bidding** Q4 2024 Q4 2024-Construction Q4 2025 Remaining Budget Q4 2025 \$33,431,296 89%

Total Budget: \$37,750.000 Construction Budget: \$21,750,000





Science Building Renovation Project (Design)

Project Description

The project scope includes the interior renovation and modernization of the Science Building, originally built in the early 1960's and partially upgraded in 2002. Located on the College's Palm Desert campus, it is part of the campus's core complex of "historic" buildings. The intent is to preserve the original exterior architecture of the building while upgrading its structure and services to meet current codes. The existing building is approximately 15,025 gsf in size, of which 10,150 sf is considered assignable space. The project's current scope of work will require the demolition of the interior with a complete interior remodel providing new laboratory and classroom spaces with the latest technology, finishes and lighting, all providing an enhanced instruction experience. Building support spaces, laboratory services and new staff offices will also be included with an efficient layout connected by minimal circulation/hall space to maximize space efficiency. The remodel will also include the replacement of all utilities including, but not limited to the electrical, plumbing, and mechanical systems, including new exhaust systems for the laboratory hoods. A new roof will be provided as part of the minimal Exterior improvements.



South Elevation

Project Data

Project Manager: Jennefer Dawson Garcia

Design Professional: Gensler Construction Manager: N/A

Primary Funding Sources: Measure CC/State Funding

Project Size: 15,025 GSF

Project Address: 43500 Monterey Avenue, Palm Desert, CA 92260



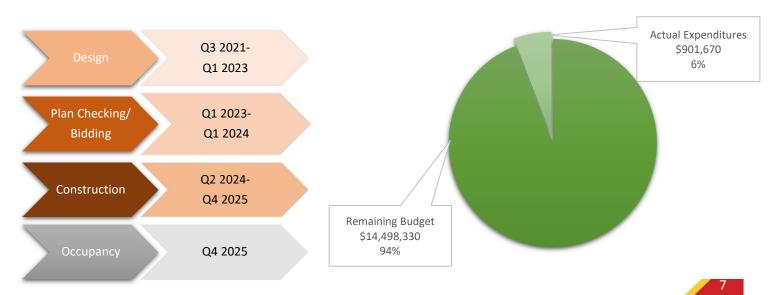
East Elevation

Project Update

- Approval by the Division of the State Architect (DSA) expected late Q4 2023.
- Approval by California Community College Chancellor's Office (CCCCO) expected early Q1 2024

Estimated Project Timeline

Total Budget: \$15,400,000 Construction Budget: \$11,255,000







PROJECT STATUS REPORTS — CURRENT CONSTRUCTION PROJECTS

Indio Campus Expansion – New Building & Site Development (Construction)

Project Description

The expansion of College of the Desert's Indio Campus extends the campus site north of the existing building with the addition of a new 67,000 sf building, and site enhancements that include a new shade structure and flexible outdoor space between the buildings. The new building includes an enlarged Student Success Center, Public Safety facilities and Student Health Offices. It will significantly expand the instructional facilities with new classrooms, science laboratories, lecture halls, computer labs and a Maker Space, expanded faculty office space, a student dining commons and study spaces. The building will also have the necessary support and circulation spaces for maintenance of the Indio Campus, various informal social spaces along corridors, and a large outdoor deck space on the third level. Site improvements include parking lots, landscape buffers, and vehicular circulation for the new enlarged campus extents.



Main Building - Interior

Project Data

Project Manager: Keith Martinez Design Professional: HMC Architects

Construction Manager: Tilden-Coil Constructors

Primary Funding Source: Measure CC

Project Size: 67,000 GSF

Project Address: 45524 Oasis St., Indio, CA 92201

Purchase Cost of Site: \$518,503 Purchase Date of Site: May 2018



Main Building Steel Erection

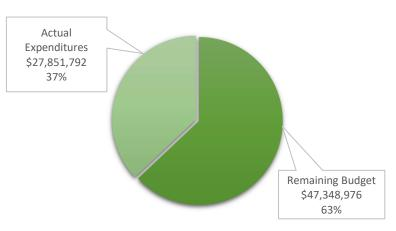
Project Update

- Slab on grade pour completed September 25, 2023.
- Roof Deck poured with deck curbs in process.
- Building scaffolding, exterior framing, interior framing and drywall in process.
- Mechanical, Electrical & Plumbing installation in process.

Estimated Project Timeline

*Total Budget: \$75,200,768 *Construction Budget: \$42,400,000









Indio Campus Expansion - Renovation (Construction)

Project Description

The expansion of College of the Desert's Indio Campus includes 10,000 sf of renovations to the existing building. Renovations include the removal of various campus level functions that are to be rehoused in the new building, the enclosure of the breezeway, and the conversion of the newly available spaces into additional instructional and student study spaces. Site improvements have included the removal of the temporary modular classroom buildings and resurfacing that portion of the parking lot.

Project Data

Project Manager: Keith Martinez Design Professional: HMC Architects

Construction Manager: Tilden-Coil Constructors

Primary Funding Source: Measure CC

Project Size: 10,000 GSF

Project Address: 45524 Oasis St., Indio, CA 92201

Lobby Renovation & Cyber Lab

Perforated Metal at New Lobby

Project Update

 Construction will start following completion of the new building (Approximately Q3 2024).

Estimated Project Timeline



*For budget information see Indio Expansion – New Building and Site Development





Indio Child Development Center Project (Construction)

Project Description

The Child Development Center at College of the Desert's Indio Campus extends the campus site south of the existing building with the addition of a new 18,000 sf building and approximately 7,000 sf of Play Yards with shade structures. The new building will include toddler & preschool classrooms, 2 of each, and support spaces required for a state of the art child care facility, meeting State Chancellor's guidelines. The building will also house an adult ECE classroom and observation spaces. Site improvements include undergrounding of existing overhead utilities, demolition of existing structures and new parking lots.

Project Data

Project Manager: Mark Avery Design Professional: HMC Architects

Construction Manager: Erickson-Hall Construction Co.

Primary Funding Source: Measure CC

Project Size: 18,169 GSF

Project Address: 45742 Oasis St., Indio, CA 92201

Purchase Cost of Site: \$774,071

Purchase Date of Site: September 2019



Exterior Hallway



Exterior Parking Area

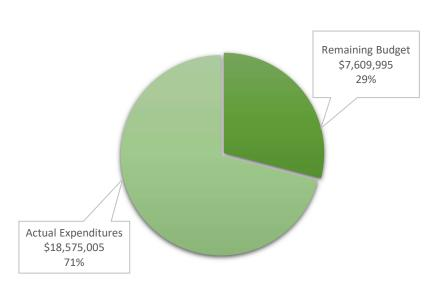
Project Update

The project is currently being finalized for turnover to the District.

Estimated Project Timeline

Design Q3 2019Q2 2021 Plan Checking/ Bidding Q1 2022Q3 2023 Occupancy Q3 2019Q2 2021Q1 2022Q3 2023

Total Budget: \$26,185,000 Construction Budget: \$13,693,000







FINANCIAL REVIEW: BUDGETS, EXPENDITURES & REMAINING BUDGET

Active Projects (as of 09.30.2023)

| Project Name | Budget | Expenses Measure B | Expenses Measure CC | Expenses Non-Bond | Budget Remaining |
|--|-------------|-----------------------|------------------------|----------------------|---------------------|
| ADA Transition Plan | 484,935 | | | \$394,421 | 90,514 |
| Ag Canopy | 174,000 | | | \$113,649 | 60,351 |
| Applied Sciences Canopy | 481,300 | | | \$465,951 | 15,349 |
| Athletics Stadium and Fields | 36,475,740 | | 1,525,731 | \$106,740 | 34,843,269 |
| Barker Nursing Renovation (BNC38) | 272,000 | | | \$22,222 | 249,778 |
| Building C Landscape Renovation | 95,000 | | | \$67,186 | 27,814 |
| Campus Signage Standards | 30,500 | | | \$9,845 | 20,655 |
| CCR-HILB and C Building | 32,977,444 | 3,942,722 | 28,697,026 | \$0 | 337,696 |
| CDC Internal Wall | 6,000 | | | \$5,900 | 100 |
| CDC Outdoor Lavatories | 44,000 | | | \$42,010 | 1,990 |
| Central Plant Upgrade | 2,420,000 | | | \$221,806 | 2,198,194 |
| Child Development Center - Flooring | 180,000 | | | \$177,993 | 2,007 |
| Coachella Chelsea Property T.I. | 667,000 | | | \$606,308 | 60,692 |
| Cravens 269 | 65,000 | | | \$56,782 | 8,218 |
| CSSC Restroom Door Automation | 10,000 | | | \$9,097 | 903 |
| Culinary Electrical Upgrades | 75,000 | | | \$58,890 | 16,110 |
| Deferred Maintenance - Access Controls | 900,000 | | | \$322,030 | 577,970 |
| Deferred Maintenance - Central Plant Towers | 1,213,000 | | | \$1,044,129 | 168,871 |
| | | | | | |
| Deferred Maintenance - FACP | 598,000 | | | \$497,904 | 100,096 |
| Deferred Maintenance - Gym Flooring Repair | 120,000 | | | \$118,792 | 1,208 |
| Deferred Maintenance - HVAC Package Units | 536,000 | | | \$383,996 | 152,004 |
| Deferred Maintenance - MAL Towers | 350,000 | | | \$309,700 | 40,300 |
| Deferred Maintenance - Math Building Restrooms | 200,000 | | | \$14,903 | 185,097 |
| Deferred Maintenance - Restroom Upgrades | 105,000 | | | \$63,040 | 41,960 |
| ECE Shade Structures | 116,600 | | | \$111,311 | 5,289 |
| Gates and Bollards | 189,000 | - | | \$161,637 | 27,363 |
| HILB Site Modifications | 96,000 | | | \$75,704 | 20,296 |
| Indio Bookstore Remodel | 208,000 | | | \$34,722 | 173,278 |
| Indio Campus Expansion | 75,200,768 | 648,297 | 27,189,755 | | 47,348,976 |
| Indio CDC | 26,185,000 | | 17,800,935 | \$774,070 | 7,609,995 |
| Indio Modulars | 858,030 | | | \$842,712 | 15,318 |
| Indio Modulars #2 | 945,000 | | | \$922,584 | 22,416 |
| Lot 14 Asphalt | 347,000 | | | \$268,983 | 78,017 |
| McCallum Theater Asphalt Replacement | 1,727,000 | | | \$1,194,236 | 532,764 |
| Multi-Agency Library Renovation | 50,000 | | | \$9,358 | 40,642 |
| Music Classroom Acoustics | 92,300 | | | \$63,316 | 28,984 |
| North Annex Two | 997,000 | | | \$910,836 | 86,164 |
| Old Coachella Library | 111,000 | | | \$101,884 | 9,116 |
| Old Warehouse Renovation | 957,582 | | | \$956,283 | 1,299 |
| PaCE Furniture | 304,059 | | | \$267,211 | 36,848 |
| Palm Springs Development Project | 350,000,000 | 19,647,456 | 19,668,438 | \$3,196,328 | 307,487,778 |
| Palm Springs Modulars | 7,820,630 | - | | \$1,320,595 | 619,798 |
| Palm Springs Site Asphalt Repair | 585,000 | | | \$52,314 | 532,686 |
| Pollock Theater | 50,000 | | | \$41,900 | 8,100 |
| PSD Office Remodel | 59,000 | | | \$48,755 | 10,245 |
| Quad Sculpture | 815,000 | | | \$25,500 | 789,500 |
| RDA Small Maintenance Projects | 3,789,957 | | | \$3,708,700 | 81,257 |
| Roadrunner Motors | 37,750,000 | | 1,269,485 | \$3,700,700 | 33,431,296 |
| | | | 1,209,400 | | |
| S/A Maker Space | 27,000 | - | 400.000 | \$21,565 | 5,435 |
| Science Building Renovation | 15,400,000 | | 422,903 | \$478,767 | 14,498,330 |
| South Annex 13-14 Physical Therapy | 91,500 | - | | \$69,557 | 21,943 |
| South Annex 9-BSSC Furniture | 76,268 | | | \$1,500 | 74,768 |
| South Annex Assessment Testing | 146,000 | | | \$74,698 | 71,302 |
| South/East Annex | 6,137,300 | | | \$6,105,640 | 31,660 |
| Total | 609,611,913 | 32,702,944 | 97,039,260 | 26,967,700 | 452,902,009 |





Completed Projects (as of 09.30.2023)

| Completion | | |
|--|----------|--------------|
| Project Name | Date | Final Cost |
| Adjunct Faculty Office Renovation | Oct 2017 | \$966,211 |
| Admin. Bld. Conf. Rm | May 2020 | \$254,270 |
| Admin. Toilet Rm. Reconfiguration | Mar 2019 | \$181,320 |
| Administration Building | Jun 2018 | \$47,647 |
| Ag Science Project | Aug 2010 | \$105,804 |
| Alumni Centre | Jun 2009 | \$2,714,816 |
| Applied Sciences | Dec 2014 | \$12,125,867 |
| Applied Sciences Solar Yard | Aug 2017 | \$43,223 |
| Aquatics Swimming Pool Demolition | Oct 2008 | \$310,103 |
| Art 100 Renovation | Sep 2019 | \$401,864 |
| ASCOD Offices | Jun 2019 | \$120,277 |
| Athletic Facilities | Apr 2015 | \$21,476,803 |
| Athletics Precinct Master Plan - Phase I | May 2014 | \$20,432 |
| Barker Nursing Complex | Mar 2009 | \$10,973,913 |
| Baseball Scoreboard | Oct 2007 | \$77,711 |
| BEEPS Salad Bar | Jan 2018 | \$51,641 |
| Berger Faculty Innovation Center | Aug 2015 | \$349,000 |
| Black Student Success Center | Apr 2020 | \$32,953 |
| Bond Office Modular | Oct 2020 | \$462,815 |
| Burn Tower | Mar 2009 | \$2,875,267 |
| Business Building Renovation | Jan 2010 | \$4,598,036 |
| Campus Electronic Sign | Nov 2016 | \$20,891 |
| Campus Energy Monitoring | Mar 2013 | \$289,570 |
| Campus IT Infrastructure | Jun 2013 | \$2,498,904 |
| Campus Standards & Design | Jul 2006 | \$615,343 |
| Career & Workforce Solutions Center | May 2016 | \$299,875 |
| Carol Meier Hall 1 & 4 | Aug 2016 | \$145,999 |
| Carol Meier Lecture Hall Roof Repair | Jun 2007 | \$317,728 |
| CDC Re-Roof | Aug 2019 | \$57,487 |
| CDC Shade Structures | Oct 2019 | \$142,645 |
| CDC/ECE Laundry | Jun 2020 | \$37,393 |
| Central Annex Village | Feb 2007 | \$2,308,330 |
| Central Campus Quad Renovation | May 2020 | \$4,258,903 |
| Central Campus Redevelopment - Legacy | May 2018 | \$1,808,503 |
| Central Plant | Jan 2010 | \$13,127,485 |
| Central Plant MBCx | Sep 2013 | \$3,335,803 |
| Central Plant Renovation | Apr 2019 | \$1,253,410 |
| Child Development Center | Dec 2014 | \$6,066,890 |



Monterey Entrance



Central Campus Quad Renovation



Cravens Student Services Center





Completed Projects (as of 09.30.2023) – continued

| | Completion | |
|--|------------|--------------|
| Project Name | Date | Final Cost |
| Child Development Center Outdoor Lab | Aug 2018 | \$709,679 |
| Classroom Utilization Study | Nov 2018 | \$42,000 |
| Communication Building | Dec 2014 | \$20,258,662 |
| Contractor Lay Down Area | Apr 2007 | \$724,890 |
| Cravens Student Services Center | Apr 2010 | \$22,954,847 |
| CSSC 2nd Floor Wall Opening | Aug 2016 | \$4,864 |
| CSSC Second Floor Renovation | Jan 2014 | \$148,060 |
| CSSC Vet. Ctr. Furniture | Jan 2019 | \$15,405 |
| Culinary Kitchen | Jul 2007 | \$410,529 |
| Date Palm Removal | Nov 2004 | \$311,447 |
| Demo Central Annex / Cooling Tower | Dec 2014 | \$336,262 |
| Desert Energy Enterprise Center | Sep 2016 | \$14,220 |
| Desert Hot Springs | Aug 2009 | \$1,140 |
| Desert Hot Springs Campus Renovation | Jun 2017 | \$691,635 |
| Diesel Mechanics Flooring | Apr 2007 | \$14,154 |
| Diesel Mechanics Lifts | Aug 2017 | \$7,500 |
| Dining Facility Renovation | Jun 2010 | \$5,399,910 |
| Dream Center | May 2020 | \$390,453 |
| ECE Build Back / Fire Repairs | Jun 2021 | \$1,539,763 |
| Facilities Yard Improvements | Jul 2010 | \$416,825 |
| Foundation Office Furniture | May 2020 | \$57,757 |
| Fred Waring Entrance Paving | Sep 2020 | \$238,925 |
| Friends of The Library | Dec 2019 | \$120,391 |
| Golf Academy Lighting Improvements | Aug 2011 | \$119,113 |
| Golf Ball Screening | Jan 2010 | \$64,663 |
| Gym Concessions Room 3 Remodel | Aug 2015 | \$8,451 |
| Gymnasium Quick Start Repairs | Mar 2007 | \$144,679 |
| Imaging | Jun 2013 | \$399,540 |
| Indio Campus | Feb 2015 | \$24,123,997 |
| Indio Campus Retail Space/Classroom | Jan 2018 | \$1,589,125 |
| Indio Student Kiosk | Mar 2018 | \$925,398 |
| Infrastructure Upgrade - Ph I | Aug 2009 | \$14,512,593 |
| Infrastructure Upgrade - Ph II | Dec 2009 | \$11,727,628 |
| Infrastructure Upgrade – Ph III | Jun 2015 | \$11,729,637 |
| Institutional Effectiveness Renovation | Aug 2016 | \$243,369 |
| KCOD Antenna | Jan 2019 | \$16,084 |
| KCOD Radio Station | Aug 2018 | \$192,104 |
| LA-13 Computer Lab | Jan 2018 | \$35,463 |



Indio Campus



Barker Nursing Complex



Early Childhood Development Center





Completed Projects (as of 09.30.2023) – continued

| | Completion | | |
|---------------------------------------|------------|--------------|--|
| Project Name | Date | Final Cost | |
| M1 Renovation | May 2019 | \$125,028 | |
| M2 | Jul 2016 | \$118,495 | |
| Math Science Technology Center | Jul 2013 | \$24,303,698 | |
| Mecca/Thermal Campus | Jun 2019 | \$102,597 | |
| Mecca/Thermal Campus Expansion & Lab | | | |
| Redesign | Aug 2016 | \$3,440,913 | |
| Mecca-Thermal Interim Modulars | Mar 2009 | \$9,913,929 | |
| Mecca-Thermal Septic Sewer System | Aug 2012 | \$288,401 | |
| Monterey Entrance | Sep 2014 | \$5,417,239 | |
| Monterey Wall & Landscaping | Sep 2007 | \$1,544,946 | |
| MSTC Renovation | Mar 2019 | \$85,782 | |
| Music Building Interior Storage | Feb 2017 | \$16,516 | |
| Music Building Shade Structure Demo | Feb 2017 | \$52,000 | |
| Nursing Building Renovation | Aug 2010 | \$3,538,287 | |
| Nursing Building Rm.10 | Aug 2018 | \$125,741 | |
| Old Art Building Renovation | Mar 2017 | \$332,997 | |
| Parking Lot Improvement | Dec 2015 | \$286,588 | |
| Parking Ticket Machines | Sep 2016 | \$81,324 | |
| Pavement Removal North Alumni Road | Sep 2007 | \$28,721 | |
| Practice Fields Lighting Improvements | Jan 2011 | \$266,772 | |
| Prop 39 - Year 1 RCX | Aug 2014 | \$343,194 | |
| Prop 39 - Year 2 | Mar 2015 | \$355,300 | |
| Prop 39 - Year 3 | Aug 2016 | \$241,432 | |
| Prop 39 - Year 4 and Year 5 | Jun 2019 | \$656,987 | |
| PSA Parking & Mag. Falls Entrance | May 2010 | \$949,794 | |
| PSA ROOM 16 | Aug 2017 | \$228,621 | |
| Public Safety Academy | Nov 2009 | \$14,917,722 | |
| Relocations | Sep 2018 | \$568,049 | |
| Road Repair | Jun 2016 | \$480,247 | |
| Safety/Security Improvements CDC & AR | Jun 2007 | \$256,377 | |
| Scene Shop | Sep 2007 | \$75,654 | |
| Science Labs | Dec 2007 | \$223,624 | |
| Second Floor Diesel Mechanics | | | |
| Renovation | Aug 2017 | \$703,992 | |
| Security Cameras & Emergency Phones | Apr 2012 | \$132,450 | |
| Sidewalk Repairs | Aug 2006 | \$38,846 | |
| Site Remediation | Sep 2018 | \$318,301 | |
| Soccer Field Lighting | Feb 2008 | \$57,449 | |
| Sociology Classroom Furniture | Jan 2019 | \$142,293 | |



Visual Arts Building



Math Science Technology Center



Public Safety Academy





Completed Projects (as of 09.30.2023) - continued

| Project Name | Completion Date | Final Cost |
|--|--------------------|---------------|
| Softball Field Lighting | Aug 2020 | \$790,524 |
| Softball Stadium | Dec 2007 | \$1,093,803 |
| Solar Photovoltaic System | Jan 2014 | \$14,022,190 |
| South Annex - HR Renovation | Jun 2017 | \$106,871 |
| South Annex 13 Remodel | Aug 2016 | \$54,815 |
| South Annex 3 & 8 Remodel | Aug 2016 | \$72,024 |
| South Annex Ph I | Sep 2008 | \$273,569 |
| South Annex Ph II | Feb 2009 | \$1,027,825 |
| South Annex Ph III - DSPS Modulars | Jun 2010 | \$646,294 |
| South Annex Tenant Improvement | Mar 2016 | \$39,127 |
| South Parking Lot | Oct 2007 | \$1,004,767 |
| South/North Annex Ph I Classroom Modulars | Jun 2008 | \$1,920,155 |
| Stadium Showers & Lockers | Jun 2006 | \$37,187 |
| Stagecraft Shop | Dec 2014 | \$2,042,836 |
| Storm Drain Outlet Structure | Jan 2009 | \$1,563,111 |
| Telephone Systems / VOIP Upgrade Ph I | Sep 2008 | \$964,487 |
| Temporary Access Road | Nov 2007 | \$87,252 |
| Temporary Dining Facility | Aug 2009 | \$752,840 |
| Transfer Center Renovation | May 2020 | \$424,066 |
| Velma Dawson House Lot | Dec 2007 | \$27,500 |
| Visual Arts Building | Jul 2014 | \$8,434,163 |
| Visual Arts Canopy | Aug 2016 | \$194,258 |
| Visual Arts Kiln Building Demo | Apr 2010 | \$179,079 |
| Wayfinding | Oct 2014 | \$473,684 |
| Wayfinding - Phase 2 | Jul 2015 | \$197,543 |
| Weatherproofing | Jun 2016 | \$459,990 |
| Weight/Training Rooms | Mar 2012 | \$1,255,138 |
| Western Parking Lot | Apr 2008 | \$2,564,965 |
| Western Parking Lot Landscaping | Nov 2007 | \$266,422 |
| Wireless Access Project | Apr 2008 | \$322,555 |
| WVC Palm Springs Campus - Legacy | Apr 2018 | \$5,927,213 |
| TOTAL COMPLETED PROJECTS | | \$333,402,847 |



Solar Photovoltaic System



Stagecraft Shop



Communication Building





All Projects Summary (as of 09.30.2023)

| Project Status | Budget | Expenses Measure B | Expenses - Measure B Interest Income | Expenses Measure CC | Expenses Non-Bond | Budget Remaining |
|----------------------|-----------------|-----------------------|--|------------------------|----------------------|---------------------|
| Active | \$609,611,913 | \$32,702,944 | \$0 | \$97,039,260 | \$26,967,700 | \$452,902,009 |
| Complete | \$333,402,847 | \$277,481,615 | \$13,079,624 | \$4,266,776 | \$38,574,832 | \$0 |
| Auxiliary Operations | \$62,393,354 | \$36,315,441 | \$0 | \$21,680,900 | \$10,089 | \$4,386,924 |
| Total Summary | \$1,005,408,114 | \$346,500,000 | \$13,079,624 | \$122,986,936 | \$65,552,621 | \$457,288,933 |

